Understanding the Regioselectivity and Reactivity of β-Himachalene Using Zeroual Function as a new Regioselectivity Descriptor

A. Zeroual¹, R. Hammal¹, K. Ryachi¹, A. Barhoumi¹, A. Benharref², and A. El Hajbi¹

¹Laboratory of Physical Chemistry, Department of Chemistry, Faculty of Science, Chouaib Doukkali University, EL Jadida, Morocco

²Laboratory of Biomolecular Chemistry, Natural Substances and Reactivity, URAC 16, Semlalia Faculty of Sciences, Cadi Ayyad University, Marrakech, Morocco

Copyright © 2014 ISSR Journals. This is an open access article distributed under the *Creative Commons Attribution License*, which permits unrestricted use, distribution, and reproduction in any medium, provided the original work is properly cited.

ABSTRACT: In this work we used density functional theory (DFT) B3LYP/6-31G*(d) to study the stoichiometric reaction between the β -himachalene and dibromocarbene. We have shown that β -himachalene behaves as a nucleophile, while dibromocarbene behaves as an electrophile; that the chemical potential of dibromocarbene is superior to that of β himachalene in absolute terms; and that β -himachalene reacts with an equivalent quantity of dibromocarbene to produce only one products **P**₁: (**15,3R,8S**) -2,2- dibromo -3,7,7,10 -tetramethyltricyclo [6,4,0,0^{1.3}] dodec-9-ene (referred to here as P₁). P₁ is formed at the only α side of the C₆=C₇ double bond of β -himachalene. This reaction is exothermic, stereoselective and chemospecific, and is controlled by charge transfer and we proposed electrophilic Z_k^+ and nucleophilic Z_k^- Zeroual functions allows explaining the total regioselectivity found in β -himachalene, while electrophilic Z_k^- functions indicate that the double bond C₆=C₇ of the β -himachalene is the most nucleophilic than the double bond C₂=C₃. Although the proposed Zeroual functions give a similar local reactivity as the Parr functions, both are derived from conceptually different reactivity models. The local reactivity given by the Zeroual electrophilic and nucleophilic functions is in agreement with experimental results.

Keywords: [1+2] cycloaddition; B3LYP/6-31G*(d); charge transfer; chemospecificity; density functional theory (DFT); exothermic reaction, stereoselectivity, α -elimination.

1 INTRODUCTION

Trihalomethanes, such as tribromomethane (bromoform), are quite reactive toward strong base. The base, such as hydroxide, removes the hydrogen of HCBr3 as a proton much more rapidly than it attacks the carbon in the SN₂ manner. The carbanion so formed, $Cl_3C:\Theta$, is unstable and loses chloride ion to form a highly reactive neutral intermediate, :CBr₂, called **dibromocarbene**. This intermediate has only six valence electrons around carbon and therefore is strongly electrophilic. The formation of :CBr₂ from HCBr₃ by the α -elimination reactions from the *same* carbon atom. Similarly the reaction of β -himachalene [1] with an equivalent quantity of dibromocarbene (*Prepared from the \alpha-elimination reaction*) leads chemospecifically to the single cyclopropane (1S,3R,8S)-2,2-dibromo-3,7,7,10-tetramethyltricyclo[6,4,0,0^{1.3}]dodec-9-ene (referred to here as P₁). The structure of this product has been determined by spectroscopy (Hydrogen-1 nuclear magnetic resonance, Carbon-13 nuclear magnetic resonance and mass spectroscopy) [2] and its stereochemistry confirmed by X-ray diffraction [3]. Figure 1 represents results obtained experimentally. The objective of this research was to create the new descriptors to describe the regioselectivity (Zeroual fonctions), and compared with Parr Fonctions.

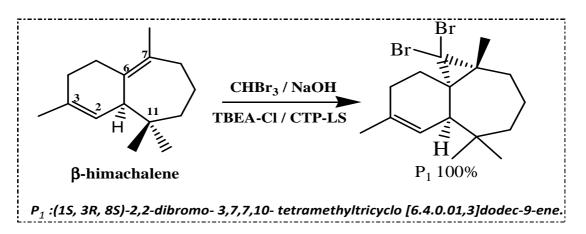


Fig. 1. Cyclopropanation Reaction between the β- himachalene and dibromocarbene

2 COMPUTATIONAL METHODS

DFT computations were carried out using the B3LYP [4], [5] hybrid meta functional, together with the standard 6-31G* basis set [6]. The optimizations were carried out using the Berny analytical gradient optimization method [7], [8]. The stationary points were characterized by frequency computations in order to verify that TSs have one and only one imaginary frequency. The IRC paths [9] were traced in order to check the energy profiles connecting each TS to the two associated minima of the proposed mechanism using the second order Gonz.Jez-Schlegel integration method [10], [11]. The electronic structures of stationary points were analyzed by the natural bond orbital (NBO) method [12], [13]. All computations were carried out with the Gaussian 09 suite of programs [14]. The global electrophilicity index, ω , is given by the following expression [15], $\omega = \frac{\mu^2}{2.\eta'}$, in terms of the electronic chemical potential μ and the chemical hardness η . Both quantities may be approached in terms of the one-electron energies of the frontier molecular orbitals HOMO and LUMO, as $\mu \approx \frac{E_{HOMO} + E_{LUMO}}{2}$ and $\eta \approx E_{LUMO} - E_{HOMO}$, respectively [16], [17]. Recently, we introduced an empirical (relative) nucleophilicity index [18], [19], N, based on the HOMO energies obtained within the Kohn-Sham scheme [20], and defined as $N = E_{HOMO}(Nu) - E_{HOMO}(TCE)$. Nucleophilicity is referred to tetracyanoethylene (TCE), because it presents the lowest HOMO energy in a long series of molecules already investigated in the context of polar cycloadditions. This choice allows us to conveniently handle a nucleophilicity scale of positive values.

The local electrophilicity indices ω_k [21], and the local nucleophilicity indices N_k [22], at the atomic site k defined in terms of the related condensed Zeroual functions, Z_k^+ and Z_k^- , as

$$\omega_k = \omega_{\cdot} Z_k^+$$
 and $N_k = N_{\cdot} Z_k^-$

Where Z_k^+ and Z_k^- they are the electrophilic and nucleophilic Zeroual functions respectively, obtained through the analysis of the Mulliken atomic spin density of the radical anion, the radical cation and the radical neutrel of the studied molecules.

$$Z_{k}^{-} = [D_{k}(N) - D_{k}(N-1)]$$
$$Z_{k}^{+} = [D_{k}(N+1) - D_{k}(N)]$$

Where $D_k(N)$, $D_k(N-1)$ and $D_k(N+1)$ are of the Mulliken atomic spin density of the site k in neutral, cationic, and anionic systems, respectively, and we compared with Parr functions. [23], [24], [25], [26], [27], [28], [29], [30], [31], [32].

3 RESULTS AND DISCUSSIONS

3.1 ANALYSIS OF THE GLOBAL REACTIVITY INDEXES FOR DIBROMOCARBENE AND B- HIMACHALENE

The μ , η , ω , N and $\Delta\omega$ values for a dibromocabene and the β -himachalene used in cycloaddition reaction most of them having a known electrophilic/nucleophilic character are displayed in Table 1. The molecules are given in decreasing order of the *N* value. At the top of this table appears β -himachalene, which is classified as a strong nucleophile (*N*=3.427 eV), while at dibromocarbene (*N*= 0.21 eV). The chemical hardness of the β -himachalene (6,488 eV) is superior to the chemical hardness of the dibromocarbène (3,460 eV) and the electronic chemical potential of the β -himachalene (-2,499 eV) is higher to that of

the dibromocarbène (-5,319 eV), what shows that the electron transfer takes place from the β -himachalene to dibromocarbene and we shows that dibromocarbene is strongly electrophilic than β -himachalene.

Table 1. B3LYP/6-31G* electronic chemical potential μ , chemical hardness η , global electrophilicity ω , global nucleophilicity N indicesand $\Delta \omega$, in eV.

	μ	η	ω	N	Δω
β-himachalene	-2,499	6,488	0,696	3,427	3.411
Dibromocarbene	-5,332	3,460	4,107	2,469	5,411

3.2 ANALYSIS OF THE LOCAL REACTIVITY INDEXES FOR DIBROMOCARBÈNE AND B- HIMACHALENE

Polar Diels–Alder (P-DA) reactions involving asymmetrically substituted reagents take place through high asymmetric transition state structures (TSs).[33] Several studies have established that the most favourable regioisomeric reactive channel is that involving the most favourable local electrophilic and nucleophilic interactions. This behaviour is well predicted by the analysis of the local electrophilicity ω_k and the nucleophilicity N_k indices derived from the Zeroual functions. (Figure 2)

Despite the similarity of the electrophilic and nucleophilic local activations given for the Parr and Zeroual functions for the β -himachalene given in Table 2.

Table 2.	Electrophilic and nucleo	philic Zeroual functions	of the 8-himachalene	(see atom numbering in figure 2)
----------	--------------------------	--------------------------	----------------------	----------------------------------

	$D_k(N-1)$	$D_k(N+1)$	$D_k(N)$	P_k^-	Z_k^-
C2	0,14	0,08	0,01	0,14	-0,04
C3	0,09	0,13	-0,005	0,09	-0,095
C6	0,25	0,27	0,92	0,25	0,67
C7	0,27	0,28	0,92	0,27	0,65

Table 2 shows that the Zeroual functions agree with the Parr functions as the observed electrophilic/nucleophilic behaviour does correspond to changes in charge distribution, as proposed by the Zeroual functions. On the other hand, the Parr functions yield the same pattern for the electrophilic and nucleophilic local activation as Zeroual functions. Thus, the Zeroual functions correctly suggested that the C6 and C7 carbon is more nucleophilic centre than C2 and C3, in clear agreement with the experimental results. Similar results are obtained with the Parr functions.

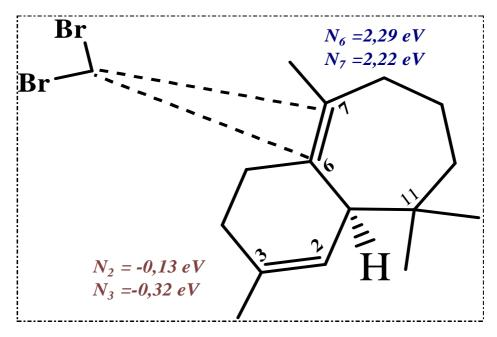


Fig. 2. Illustration of the favorable interactions using local nucleophilicities (N_k calculated from Zeroual functions)

The figure 2 shows that an unexpected result is found at the nucleophilic intermediate β -himachalene, to nucleophilic Z_k^- Zeroual functions that the double bond $C_6=C_7$, is more nucleophilically activated than the double bond $C_2=C_3$. Consequently, the more favourable nucleophilic/electrophilic interactions will be between the double bond $C_6=C_7$ of the β -himachalene and the carbon of dibromocarbene this regioselectivity experimentally observed.

3.3 KINETIC STUDY OF STEREOSSELECTIVITY OF THE DOUBLE BOND $C_6=C_7$

A late highlight that the attack of the double bond $C_6 = C_7$ alpha side of β -himachalene is preferred, we determined the energy of the reactants, the energy of the products obtained, the α , β TS energy and deference (TS_B–TS_{α}). (Table 3)

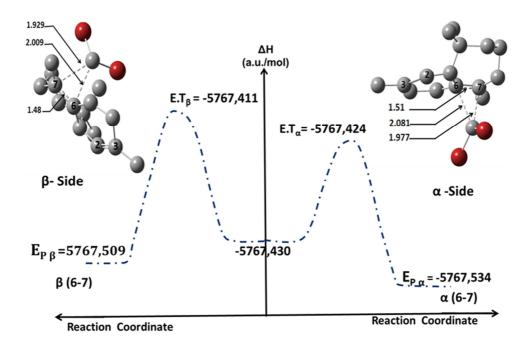
Table 3.	Total (E, a.u) and Relative (ΔE , kcal/mol) Energies of the Stationary Points Involved in the Addition Reaction to the β -
	himachalene and dibromocarbene.

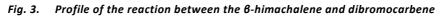
	E (u.a)	$\Delta E^*(kcal/mol)$	$\Delta(TS_{\beta}-TS_{\alpha})$
		(E – E _R)	(kcal/mol)
Réactifs (β-himachalene +CBr ₂)	-5767,430		
E _{TS α}	-5767,424	3,76	
E _{TSβ}	-5767,411	11,92	8,16
Produit P_1 (α side)	-5767,534	-65,26	
Produit P_2 (β side)	-5767,509	-49,57	

Table 3 shows that:

- The transition state energy of the β side of double bond C₆=C₇ is located in front 8.16 kcal/mol below the transition state energy of the α side.
- The formation of products P1 and P2 are exothermic by -65.26 and -49.57 kcal/mol respectively and thermodynamically favorable.
- The difference between the activation energies of products P1 and P2 is of order 8.16 kcal/ mol indicating that the formation of alpha isomer is kinetically favored than isomer bita this result is *agreement with the experimental results*.

Using the data given in Table 3, we can sketch the energy profile of the reaction (Figure 3). This shows that:





- The transition state energies at the two sides of the $C_6=C_7$ double bond of β -himachalene are -5767.424 a.u./mol at α and -5767.411 a.u./mol at β . The difference between them is 0.013 a.u./mol.
- The difference between the activation energies of P_2 and P_3 is around 8.16 Kcal/mol, showing that the formation of α isomers is kinetically preferred to the formation of β isomers. This result is in agreement with experimental results.
- The formation of P_2 and P_3 is exothermic, by -65.26 and -49.57 Kcal/mol respectively.
- The formation of P₂ and P₃ is thermodynamically favorable.

The geometry of the transition states TS_{α} and TS_{β} is shown in Figure 3. The lengths of the C_6 - CBr_2 , C_7 - CBr_2 and C_6 - C_7 bonds corresponding to TS_{α} and TS_{β} are:

- The α side of the C₆–C₇ bond: (C₆–CBr₂)=2.081 Å, (C₇–CBr₂)=1.9 77 Å and (C₆–C₇)=1.51 Å;
- The β side of the C₆–C₇ bond: (C₆–CBr₂)=2.009 Å, (C₇–CBr₂)=1.929 Å and (C₆–C₇)=1.48 Å.

These transition states correspond to the formation of concerted bonds.

4 CONCLUSION

Using the DFT method with B3LYP/6-31G*(d) to calculate total and relative energies, transition state energies and interatomic distances of the [1+2] cycloaddition reaction between β -himachalene and dibromocarbene we have shown that:

- The stereoselectivity and chemoselectivity observed at the α -side of the C₆=C₇ bond is confirmed by the α and β -Side transition states.
- The values of total and relative energies of both reactions are negative, implying that the reactions are exothermic.
- The energy difference between the HOMO of β -himachalene and the LUMO of dibromocarbene and between the LUMO of β -himachalene and the HOMO of dibromocarbene is greater than 2 eV, indicating that the reaction mechanism is controlled by charge transfer.
- The interatomic distances calculated for the [1+2] cycloaddition demonstrate that the reaction is concerted.

Finally, analysis of the recently proposed electrophilic Z_k^+ and nucleophilic Z_k^- Zeroual functions allows explaining the total regioselectivity found in β -himachalene; while electrophilic Z_k^- functions indicate that the double bond $C_6=C_7$ of β -himachalene is the most nucleophilic.

Although the proposed Zeroual functions give a similar local reactivity as the Parr functions, both are derived from conceptually different reactivity models. The local reactivity given by the Zeroual electrophilic and nucleophilic functions is in agreement with experimental results.

REFERENCES

- [1] T. C. Joseph and S. Dev, "Structure of himachalene monohydrochloride and the preparation of *trans*himachalenes," *Tetrahedron*, vol. 24, pp. 3853-3859, 1968.
- [2] H. Eljamili, A. Auhmani, M. Dakir, E. Lassaba, A. Benharref, M. Pierrot, A. Chiaroni and C. Riche, "Oxydation et addition des dihalocarbènes sur le β-himachalène," *Tetrahedron Letters*, vol. 43, pp. 6645-6648, 2002.
- [3] Ahmed Benharref, Lahcen El Ammari, Essêdiya Lassaba, Najia Ourhriss and Moha Berraho. "(1S,3R,8R)-2,2-Dibromo-3,7,7,10-tetramethyltricyclo[6.4.0.0^{1,3}] dodec-9-ene," *Acta Cryst*. Vol E68, pp. o2502, 2012.
- [4] C. Lee, W. Yang, R.G. Parr, "Development of the Colle-Salvetti conelation energy formula into a functional of the electron density," *Phys. Rev* B, vol. 37, pp. 785–789, 1988.
- [5] A.D. Becke, "Density functional thermochemistry. III. The role of exact exchange," *J. Chem. Phys*, vol. 98, pp. 5648–5652, 1993.
- [6] W.J. Hehre, L. Radom, P.v.R. Schleyer, J.A. Pople, *Ab initio Molecular Orbital Theory, Wiley*, New York, 1986.
- [7] H.B. Schlegel, "Optimization of equilibrium geometries and transition structures," *J. Comput. Chem.* Vol. 3, pp. 214–218, 1982.
- [8] H.B. Schlegel, *in: D.R. Yarkony (Ed.), Modern Electronic Structure Theory*, World Scientific Publishing, Singapore, 1994.
- [9] K. Fukui, "A formulation of the reaction coordinate," J. Phys. Chem, vol. 74, pp. 4161–4163, 1970.
- [10] C. Gonz Jez, H.B. Schlegel, "Reaction path following in mass-weighted internal coordinates," J. Phys. Chem, vol. 94, pp. 5523–5527; 1990.
- [11] C. Gonz Jez, H.B. Schlegel, "Improved algorithms for reaction path following: higher order implicit algorithms," J. Chem. Phys. Vol. 95, pp. 5853–5860, 1991.

- [12] A.E. Reed, R.B. Weinstock, F. Weinhold, "Natural population analysis," J. Chem. Phys, vol. 83, pp. 735–746, 1985.
- [13] A.E. Reed, L.A. Curtiss, F. Weinhold, "Intermolecular interactions from a natural bond orbital, donor-acceptor viewpoint," *Chem. Rev*, vol. 88, pp. 899–926, 1988.
- [14] M.J. Frisch, et al., Gaussian 09, Revision A.02, *Gaussian Inc*, Wallingford CT, 2009.
- [15] R.G. Parr, L. von Szentpaly, S. Liu, "Electrophilicity index," J. Am. Chem. Soc, vol. 121, pp. 1922–1924, 1999.
- [16] R.G. Parr, R.G. Pearson, "Absolute hardness: companion parameter to absolute electronegativity," J. Am. Chem. Soc, vol. 105, pp. 7512–7516, 1983.
- [17] R.G. Parr, W. Yang, Density Functional Theory of Atoms and Molecules, Oxford University Press, New York, 1989.
- [18] L.R. Domingo, E. Chamorro, P. Pérez, "Understanding the reactivity of captodative ethylenes in polar cycloaddition reactions. A theoretical study," *J. Org. Chem*, vol. 73, pp. 4615–4624, 2008.
- [19] L.R. Domingo, P. Pérez, "The nucleophilicity n index in organic chemistry," *Org. Biomol. Chem*, vol. 9, pp. 7168–7175, 2011.
- [20] W. Kohn, L.J. Sham, "Self-consistent equations including exchange and correlation effects," *Phys. Rev,* vol. 140, pp. 1133–1138, 1965.
- [21] L.R. Domingo, M.J. Aurell, P. Pérez, R. Contreras, "Quantitative characterization of the local electrophilicity of organic molecules. Understanding the regioselectivity on Diels–Alder reactions," J. Phys. Chem. A, vol. 106, pp. 6871–6875, 2002.
- [22] P. Pérez, L.R. Domingo, M. Duque-Nore^{*}a, E. Chamorro, "A condensed-to-atom nucleophilicity index. An application to the director effects on the electrophilic aromatic substitutions," *J. Mol. Struct. (Theochem)*, vol. 895, pp. 86–91, 2009.
- [23] Luis R. Domingo, Patricia Pérez and José A. Sáez) "Understanding the local reactivity in polar organic reactions through electrophilic and nucleophilic Parr functions," *RSC Advances*, vol. 3, pp. 1486-1494, 2013.
- [24] Luis R. Domingo, Jose A. Sáez, John A. Joule, Lydia Rhyman, and Ponnadurai Ramasami "A DFT Study of the [3 + 2] versus
 [4 + 2] Cycloaddition Reactions of 1,5,6-Trimethylpyrazinium-3-olate with Methyl Methacrylate," *The Journal of Organic Chemistry*, vol. 78, pp. 1621–1629, 2013.
- [25] Luis R. Domingo, José A. Sáez and Manuel Arnó. "A DFT study on the NHC catalysed Michael addition of enols to α,βunsaturated acyl-azoliums. A base catalysed C–C bond-formation step," Organic & Biomolecular Chemistry, vol. 12, pp. 895-904, 2014.
- [26] Alicia Monleón, Gonzalo Blay, Luis R. Domingo, M. Carmen Mñoz, and José R. Pedro "Synthesis of Densely Functionalised 5-Halogen-1,3-oxazin-2-ones by Halogen-Mediated Regioselective Cyclisation of N-Cbz-Protected Propargylic Amines: A Combined Experimental and Theoretical Study," *Chem. Eu, J* vol. 19, pp. 14852 – 14860, 2013.
- [27] Luis R. Domingo, Maria J. Aurell and Patricia P´erez "The mechanism of ionic Diels–Alder reactions. A DFT study of the oxa-Povarov reaction," *RSC Advances* vol. 4, pp. 16567-16577, 2014.
- [28] Luis R. Domingo, María J. Aurell, José A. Sáez and Sidi M. Mekelleche "Understanding the mechanism of the Povarov reaction. A DFT study," *RSC Advances*, vol. 4, pp. 25268–25278, 2014.
- [29] Luis R. Domingo "A new C–C bond formation model based on the quantum chemical topology of electron density," *RSC Advances*, vol. 4, pp. 32415–32428, 2014.
- [30] Farid Moeinpour and Amir Khojastehnezhad "1,3-dipolar cycloaddition of C-phenyl carbamoyl-N-phenyl nitrone with some dialkyl-substituted 2-benzylidenecyclopropane-1,1-dicarboxylates: theoretical analysis of mechanism and regioselectivity," *J IRAN CHEM SOC*. pp. 414-420,2014.
- [31] M'hamed Esseffar, Rachid Jalal, M. José Aurell, Luis R. Domingo "A DFT study of the domino reactions between imidazole NHC, ketenimines and DMAD or MP acetylene derivatives yielding spiro-pyrroles," *Computational and Theoretical Chemistry*, vol. 1030, pp. 25–32, 2014.
- [32] Lydia Rhyman, Ponnadurai Ramasami, John A. Joule , Luis R. Domingo. "A density functional theory study of the regioand stereoselectivity of the 1,3-dipolar cycloaddition of C-methyl substituted pyrazinium-3-olates with methyl acrylate and methyl methacrylate," *Computational and Theoretical Chemistry*, vol. 1025, pp. 58–66, 2013.
- [33] L. R. Domingo and J. A. Sáez, "Understanding the mechanism of polar Diels–Alder reactions," Org. Biomol. Chem, vol. 7, pp. 3576–3583, 2009.