Production of *Hermetia illucens* L and *Musca domestica* L larvae (maggots) for animal feed in West Africa: A review

Florence Sankara¹, Fernand Sankara¹, Salimata Pousga¹, Kalifa Coulibaly¹, Jacques Philippe Nacoulma¹, Zakaria Ilboudo², Issoufou Ouedraogo³, Wendgida Dimitri Wangrawa⁴, Irénée Somda¹, and Marc Kenis⁵

¹Université Nazi BONI (UNB), 01 P.O. Box 1091, Bobo-Dioulasso, Burkina Faso

²Fundamental and Applied Entomology Laboratory, Université Ouaga I Pr Joseph Ki-Zerbo, Ouagadougou, Burkina Faso

³Institute of Environment and Agricultural Research (INERA), 01 P.O. Box 910, Bobo-Dioulasso, Burkina Faso

⁴Department of Life and Earth Sciences Training and Research Unit, Science and Technology, University Norbert Zongo, Koudougou, Burkina Faso

⁵Centre for Agricultural Bioscience International (CABI), 1 Rue des Grillons, Delémont, Switzerland

Copyright © 2023 ISSR Journals. This is an open access article distributed under the *Creative Commons Attribution License*, which permits unrestricted use, distribution, and reproduction in any medium, provided the original work is properly cited.

ABSTRACT: In the search for new, cheaper and environmentally sustainable sources of protein-rich food, much research has shown the alternative role that insects could play in animal feed. Fly larvae or maggots have been identified as a food source that is very rich in protein, dietary fat, vitamins and minerals. The most commonly used maggots in animal feed are those of the housefly (*Musca domestica* L. 1758) and the black soldier fly (*Hermetia illucens* L. 1758). Different maggot production systems for these two fly species have been developed and others are still being developed in different contexts around the world. The production of these maggots does not require much expenditure as they can be easily obtained from animal and/or plant waste available free of charge or at low cost. This study summarizes the available literature on the methods of production of maggots of these two fly species and their use in animal feed. Also, the zootechnical performance of animals fed with maggots and the importance of maggots were discussed in this study.

KEYWORDS: Maggots, proteins, animal feed, zootechnical performance, fly.

1 INTRODUCTION

The rapid growth of the world's population and the need for a better standard of living in many countries have led to a sharp increase in the demand for meat, eggs and fish [1] This trend has important environmental implications, especially to feed production, as in the absence of equivalent animal production, this increase will lead to protein shortages [2]. The FAO estimates that food production will have to increase by 70% to feed the world in 2050, with meat production (beef, poultry and pork) expected to double [3]. Therefore, the impact on the demand for livestock feed becomes enormous in economic terms [4]. One of the main problems of livestock production is the cost of feed, especially conventional protein sources such as fishmeal and soybeans, which account for 60-70% of feed expenditure [5]. Hence, the misuse of fishmeal and soybean in animal feed leads to overfishing and the exploitation of large areas of land, respectively, as well as intensive soybean monocultures that cause soil depletion and deforestation, thus contributing to climate variability and change [6]. In addition, fishmeal and soybean are imported at very high costs in most sub-Saharan African countries. In order to solve it, alternative sources of protein that are economically and ecologically viable should be identified. At the global level, insect farming may be a solution to the inaccessibility of conventional protein sources and to food insecurity. Indeed, the nutritional composition of insects is comparable to that of conventional plant and animal protein sources [5], [7]. In general, the crude protein content of

Corresponding Author: Florence Sankara

insects varies between 13% and 77% on a dry weight basis and is dependent on the species, its stage of development but also the substrate on which it was fed [8]. Their lipid content also offers good prospects for incorporation as a feed supplement in animal feed [9], [10]. In Africa, numerous studies have shown that insects can be incorporated into the diet of farm animals such as poultry, fish and pigs [5], [7], [11], [12]. The authors [13] reviewed insects as a substitute in animal nutrition and found that some Diptera, Coleoptera and Orthoptera had a better fatty acid content compared to fish meal. In Burkina Faso and Benin the incorporation of insects in the diet of animals has been investigated by some authors [14], [15], [16]. Insects of the order Diptera used in the diet of farm animals are flies such as the housefly (*Musca domestica*, Muscidae), the black soldier fly (*Hermetia illucens*, Stratiomyidae) and the Caliphoridae [14]. In recent years, a lot of research has been conducted on mass production of larvae and rearing of flies for the purpose of feeding farm animals. In Burkina Faso, [17] and [18] have conducted studies on housefly maggots, mainly on the methods of mass production of these maggots and their acceptability by local guinea fowl and chickens. In this study, we will focus mainly on the use of insects, especially the maggots of houseflies and black soldiers in animal feed. The use of these larvae to supplement traditional animal feed sources such as soybeans, maize, other cereals and fishmeal would allow farmers to reduce their production costs.

2 METHODOLOGY

This summary document is based entirely on the available scientific data on the use of maggots in animal feed. Available literature on maggot production methods, maggot extraction and drying methods, use of maggots in animal feed as well as zootechnical performance of maggot-fed animals published in peer-reviewed journals with a wider scope for researchers, articles, books, periodicals, abstracts, research reports, conference papers and other technical reports has been compiled. Online database tools such as Research Gate, Google scholar, Web of Science and Scopus were used for literature searches. This article is the result of one hundred (100) research publications, of which more than twenty-five (25) are from West Africa. The key search words were: fly larvae, maggots, houseflies, *Musca domestica*, Housefly larvae production, black soldier flies, *Hermetia illucens*, black soldier fly larvae production, animal feed, importance of fly larvae, substrates, containers, attractants.

3 Main Insect Species Used In Animal Feed

The insects used in animal feed include Diptera, Coleoptera, Termites, Grasshoppers and Lepidoptera. Diptera is the order of insects with the largest number of species that can be used in animal feed. Within this order, flies are the most abundant [19]. Among these flies, the ones most used in animal feed are mainly the black soldier fly (*Hermetia illucens* Linnaeus, 1758), the housefly (*Musca domestica* Linnaeus, 1758) and several Calliphoridae species [14]. The larvae of many Coleoptera are used in animal feed [4]. For example, the miller beetle or mealworm (*Tenebrio molitor* L., 1758) offers an interesting alternative to soybean or fish meal [13]. There are also larvae of wood borers and dung beetles, *Alphitobius diaperinus*, *Zophobas morio* and larvae of palm weevils of the genus Rhynchophorus. Cerambycidae, Scarabaeidae and Curculionidae are also used as supplements in poultry and fish feed [4]. Isopterans (termites) are also used as animal feed in many parts of the world [4]. Indeed, it is not uncommon to see poultry feeding on termites in rural areas; making termites a natural food source for many birds [16], [20], [21]. In the wild, avian fauna and even roaming poultry consume locusts and grasshoppers, which belong to the order Orthoptera [22]. Some insects of the order Lepidoptera are also consumed by animals, such as silkworms (*Bombix moris*), which have been found to be cheaper than conventional fishmeal, making them an economically attractive substitute [23].

4 GENERAL CHARACTERISTICS OF FLIES

Diptera are one of the largest and most diverse orders of insects. These Diptera have one pair of wings (forewings), the second pair of wings (hindwings), is replaced by a pair of organs called dumbbells or pendulums [24]. They have a large and mobile head with compound eyes, often very large, and mouthparts of the sucking, piercing, sponge type (all adapted to liquid feeding). The number of described Diptera species in the world is 160,000, which represents about 10% of all known animal species. Experts estimate that there must be between 400,000 and 800,000 species of Diptera [24], making them the fourth most abundant order after Lepidoptera, Hymenoptera and Coleoptera. Many species belonging to the order Diptera are found in almost all regions of the world. These species are well adapted to a wide range of habitats and, with the exception of the deep ocean, can live in many habitats on land [25]. The housefly (**Photo 1a and 1b**) has aroused the interest of the scientific community and those specializing in animal feed [5], [7], [11], [26], [27]. Indeed, it has a high potential to convert organic matter into body biomass thanks to its larvae; this offers a credible alternative to conventional sources of nutrients for fish, pigs and poultry [5], [7], [12].






Photo 1: (a) = dorsal view of a housefly, (b) = female housefly; (Sankara, 2022)

Another fly species that has received particular attention from researchers is the black soldier fly (**Photo 2a, 2b and 2c**). Native to North America, the black soldier fly, which in its adult state resembles a black wasp, has acclimatized to all warm, tropical and subtropical climates of the world [28]. Its name comes from their tendency to position themselves in the same direction when moving in numbers. It is interesting because of the ability of its larvae to feed on decaying organic matter and its high content of useful macronutrients in the diet of some farm animals [10], [14], [29].




Photo 2: Male (a) and female (b) black soldier fly; dorsal view (c); (Sankara, 2022)

5 LIFE CYCLE OF FLIES

Flies undergo a complete metamorphosis and have four distinct stages of development: egg, larva or maggot, pupa or nymph and adult.

5.1 LIFE CYCLE OF THE HOUSEFLY (MUSCA DOMESTICA)

Eggs: the female housefly lays its eggs one by one and piles them up in small heaps. It lays about 75 to 150 eggs at one time. It repeats the process until it has laid about 600-900 eggs in her lifetime. The eggs are laid in decaying organic matter [30]. They are elongated and oval in shape, measuring about 1-2 mm in length. Eggs are white and develop best in droppings with 40-70% humidity. Egg hatching time decreases with higher temperatures and varies between 8 and 24 hours [30]. Often, several flies lay their eggs in close proximity to each other, so there may be a large number of larvae and pupae in the same location. Female flies need access to suitable food to produce eggs [30].

Larva: it is composed of 12 segments. It is white and about 1-2 mm long when it hatches. A pair of spiracles is present at the anterior and posterior end of the body. The larva feeds on decaying plant or animal organic matter. It evolves in three stages and the duration of the stages decreases with increasing temperature (2-7 days) [31]. Stage 1 larvae prefer damp places and tend to be lucifugous. Stage 3 larvae will migrate to a drier, brighter environment. Larvae can survive for several days at 2°C. However, below 10°C, they should not pupate. In winter, the larvae are able to migrate to warmer areas to continue their development. Young larvae seek high temperatures (30-37°C), whereas an older larva will prefer lower temperatures to reach its pupation optimum. The maximum lethal temperature of the larva is not precisely known but is around 46°C and varies according to the development stage [31].

Pupa: the pupal envelope (puparium) is initially creamy white and quickly darkens to reddish brown and then almost black [31]. The pupal stage lasts 3-6 days, but in winter it can be prolonged. Pupation frequently takes place on the surface of rather dry droppings. At the end of the stage, the puparium ruptures in a circular fashion at its front end due to the efforts of the young fly. The increase in temperature causes a decrease in the duration of pupation. However, there are thresholds below 11°C and above 38°C where development is interrupted [31].

Adult: the housefly is 5-7 mm long, with the female usually larger than the male. The head has reddish eyes and spongy mouthparts. The thorax has four narrow black stripes and the fourth longitudinal rib of the wing is strongly curved upwards [31]. The abdomen is grey or yellowish with a dark midline and irregular dark markings on the sides. The underside of the male is yellowish. The sexes can be easily separated by identifying the space between the eyes, which in the female is almost twice as wide as in the male. The life span of houseflies varies from about 20 to 40 days [17]. The development cycle of the housefly is summarized as shown in **figure 1.**

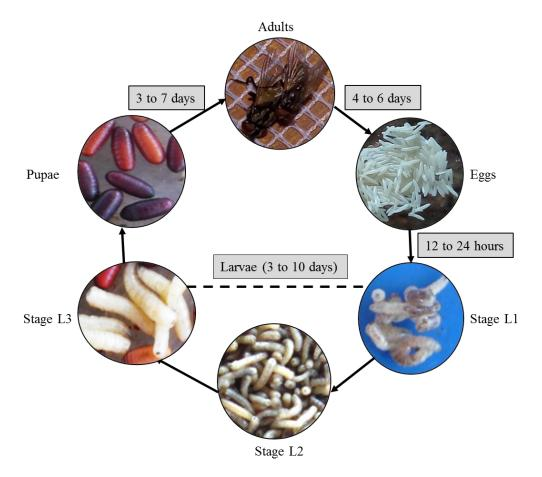


Fig. 1. Life cycle of the housefly (adapted from Sankara, 2017)

5.2 LIFE CYCLE OF THE BLACK SOLDIER FLY, HERMETIA ILLUCENS

Eggs: a few days after reaching adulthood and emerging from the pupae, female black soldier flies find a mate. This happens when a male intercepts a female in flight and the two descend in copulation [32]. The female wastes no time in laying more

than 500 eggs in a dry environment, near the edges or crevices of decaying organic matter [32]. In this way, the eggs are protected from drying out and humidity as well as from predators [33], [34]. The eggs are egg-shaped and each egg is about 1 mm long and creamy white [32]. They change from beige to yellow/beige during the incubation period, which lasts 3 to 5 days at 27-30°C [35].

Larvae: As soon as the eggs hatch, the larvae are 0.66 mm long and use the surrounding organic matter as a food source. Temperature is a major parameter influencing larval development and survival rates, with the optimum temperature being between 20 and 30°C [33]. As they grow, the larvae undergo moults separating 5 larval stages that take place between 14 and 18 days. However, it can take up to 6 months for the larvae to reach maturity due to the ability of black soldier fly to extend their life cycle in hostile circumstances. The larvae can measure up to about 27 mm long and 6 mm wide. They are pale white with a small black head containing their mouthparts [36]. Morphologically, it is difficult to differentiate the first four larval stages (except for body size), but the 5th larval stage is characterized by a marked change to a beige color. The 6th instar is the prepupal stage which is characterized by a dark brown color and migration out of the substrate (facilitated by a modification of the mouth organs in the form of hooks) and then transforms into a pupa [37].

Pupae: pupae are 12 to 25 millimeters long and their rigid, calcium-rich cuticles form a dark envelope. Generally, metamorphosis is completed within 2 weeks and males often emerge earlier than females [38], [34]. After emergence, the young adults take off a few minutes after they have revealed their wings. Two to three days after emergence, they start to mate and the cycle starts again.

Adults: they do not feed as their mouthparts are atrophied. They need warmth (26°C optimum temperature) and light to fly and mate. The adult fly lives for 5 to 8 days [36], [39]. The complete cycle of the black soldier fly varies between 40 and 45 days [39] and is summarized in **figure 2.**

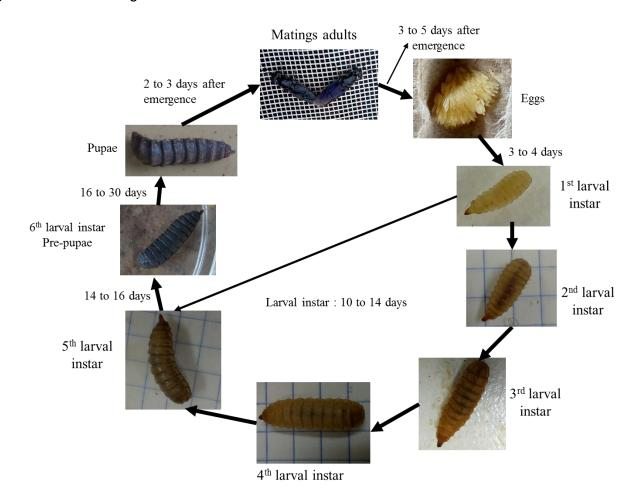


Fig. 2. Life cycle of black soldier fly (Sankara, 2022)

6 PRODUCTION OF H. ILLUCENS AND M. DOMESTICA LARVAE AND REARING OF ADULTS

The production of maggots by natural oviposition is easy and economical. It requires substrates, containers, attractants and water (**Table 1**).

Production substrates: they can be made up of organic residues of animal origin (poultry manure, pig manure, small ruminant dung, rabbit droppings, ruminant rumen contents, cow dung,...) or of plant origin (maize, rice, soybean bran, cotton cake, brewery waste, local beer waste, rotten fruit and vegetables, household waste,...) or even mixtures of substrates [27], [28], [40], [41], [42], [43]. Attractants such as animal blood, fish waste, non-consumable meat, fermented "soumbala" (*Parkia biglobosa* seed), and rotten mangoes can be used [43], [44], [45]. The authors [27] identified about 30 substrates and/or attractants from agro-pastoralists who used them to produce or collect maggots. Some agro-pastoralists just observed the developing larvae in these substrates.

Production containers: any kind of container can be used for maggot production. These include plastic, iron, aluminium and terracotta [46], [47]. Some also use plastic bags, plastic fiber grain bags, pits, cement bins as production containers. Others spread the substrates directly on the ground to produce maggots [44].

6.1 PRODUCTION OF H. ILLUCENS AND M. DOMESTICA LARVAE IN THE NATURAL ENVIRONMENT

The method of producing larvae consists of putting a given quantity of substrate in a container and mixing it with 70% water. This wet substrate is exposed to the flies' oviposition in the sun and sheltered from bad weather. The device is either covered immediately with a bag or tree leaves, leaving small openings for the flies to pass through, or left uncovered until the day of use. After three to seven days, housefly maggots can be harvested [11], [26]. As for black soldier fly larvae, it will take about 14 to 21 days for them to reach their maximum development [48]. In addition to this, an oviposition support must be placed on the substrates such as pieces of corrugated cardboard, piles of wood or leaves as soldier flies do not lay eggs directly on the substrates. They lay eggs between gaps or crevices next to organic matter [32]. Maggots are used either directly in a fresh state or dried and incorporated into rations to feed monogastric animals, especially chicks.

Species	Musca domestica	Hermetia illucens	
	Harvest stage: larvae	Harvest stage: larvae and prepupae	
Production	Larval cycle: 3 -7 days	Larval cycle: 14 - 21 days	
	Ideal temperature: 25-30 °C	Ideal temperature: 25-31 °C.	
Nutrient substrates	Omnivorous: organic waste of all kinds, animal	Omnivorous: organic waste of all kinds, animal and	
	and human excrement, plant waste	human excrement, plant waste	
	Examples: poultry droppings, pig manure,	Examples: corn bran, rice bran, soybean bran, cotton	
	rotten fruit, cow dung, small ruminant dung,	cake, brewery waste, local beer waste, rotting fruit	
	rabbit droppings	and vegetables, household waste	
Attractants	Animal blood, fresh fish waste, soumbala,	Maize bran, rice bran, soumbala, fresh fish waste	
	rotten mangoes, non-edible meat		
Production	Plastic containers	Iron or aluminium containers	
containers	Terracotta containers	Terracotta containers	
References	[11], [26], [43], [46], [47], [49]	[33], [40], [41], [42], [49]	

Tableau 1. Material and conditions for the production of fly larvae

6.2 Breeding Of Flies, M. Domestica And H. Illucens / Egg Collection

Housefly (*M. domestica*) rearing consists of maintaining adults in confinement to obtain eggs that are placed directly into suitable substrates for hatching. Houseflies are kept at very high densities in controlled environments (temperature, humidity and light) in rearing rooms and placed for breeding in cages of varying volumes. For example, [17] tested 150 flies in a 0.04 m³ cage; [50] tested 25,000 flies in a 0.7 m³ volume cage while [51] tested 4.8 million flies in a 48 m³ cage. For efficient adult reproduction in these different volumes, care should be taken to control the densities used with a sex ratio of one male to one female that can vary from 5.6 adults per cm³ to 2.8 adults per cm³ [50]. In order to accelerate the maturation of the genitalia, the adults are fed with various sugar solutions whose nutritional value will influence fecundity. Eggs are laid on various oviposition devices filled with attractants, e.g. pig slurry [50] or fermented wheat bran [52]. Egg production depends on the oviposition substrate used.

ISSN: 2028-9324 Vol. 39 No. 4, Jun. 2023 1606

The black soldier fly does not need to feed, it just needs a water source to stay hydrated. It needs natural sunlight to reproduce, an optimal temperature between 25 and 32°C and a relative humidity between 30 and 90°C [53]. Under natural conditions, reproduction of *H. illucens* occurs year-round in the tropics, whereas it is limited to a few generations in warm temperate regions [35]. The sustainability of the *H. illucens* population is strongly determined by the success of mating and reproduction, which is influenced by nutrient storage during the larval period [35]. During the rearing period, the larval stages are quite easy to maintain, but achieving successful mating is difficult as specific conditions are required [54]. Several studies have shown that mating success and reproductive behaviour in *H. illucens* are influenced by abiotic and biotic factors, such as light intensity, relative humidity, ambient temperature, cage size and space, and density of adult flies in the cage [29], [35], [54], [56]. Mating periods are regulated by light intensity while oviposition depends on humidity and temperature [35]. It was reported that oviposition is favoured by temperature above 26°C allowing the development of artificial rearing systems to produce *H. illucens* throughout the year in temperate regions [35].

Two days after mating, females are ready to lay eggs at an oviposition site if volatile organic compounds are released from the surrounding decaying organic matter [58]. Eggs are laid between dry interstices near a moist food resource that will serve as food for future larvae [35]. The reproduction of *H. illucens* was the subject of several studies and rearing methods in natural, semi-artificial and artificial environments was developed and optimized [29], [54], [57], [58]. In an artificial environment [59] obtained mating and fertilized egg laying with newly emerged *H. illucens* under quartz iodine artificial lighting, while [29] also showed that rearing was possible and effective in a low volume (0.02 m³) cage under LED artificial lighting [29], [57], [59] studied the influence of density in high-volume rearing cages for black soldier fly in a semi-artificial environment (controlled greenhouse with sunlight). They found no increase in oviposition and egg weight for different cage sizes at a fixed density. However, an increase in density produced more eggs, suggesting that higher densities are more productive. Also, [60] reported that specific wavelengths in LED lighting (LED UV: B: G ratio = 1: 1: 3) could stimulate the eyes of black soldier fly and ensure reproduction and egg fertility. This was confirmed by [55] who pointed out that LED light was the best light to promote fly longevity in small rearing cages compared to fluorescent and halogen lamps.

6.3 LARVAL EXTRACTION METHODS

Several methods of maggot extraction have been described in the literature. The authors [61] tested the "flotation" method, which consists of using water and a 3 x 3 mm mesh sieve to collect the larvae from the water surface. The flotation method was better than the sieve method alone for extracting larvae [18]. However, the latter method was used by [26] and [44]. It gave satisfactory results than the sieve method. Indeed, [44] showed that for small-scale maggot production systems, the sieve method is faster, more efficient and allows the harvesting of almost all maggots, but this method requires more effort, while the colander method is slow, has a lot of maggot loss after harvesting (23.05% to 77.10% of maggots harvested) and is dependent on the substrates and the size of the maggots. However, for large maggot production systems, an automatic maggot extraction system is needed to be more efficient. With this in mind, [62] developed an extractor. This extractor contains a 2 x 2 mm mesh screen through which the larvae pass into an inclined container that allows the larvae to be purified. The mixture is spread out in the screen and exposed to the sun for a maximum of 45 minutes to allow the migration of almost all the larvae from the substrate.

Another method described in the literature is the self-harvesting method which is suitable for black soldier fly larvae [53]. The device is designed to make use of the larvae's property to climb slopes once its larval cycle is complete. This allows the device to operate semi-continuously: organic waste is introduced daily, and the device is emptied of spent substrate every month. The devices vary from one person to another but have the same characteristics: a tray where the substrate will be deposited and an inclined plane (between 25 and 45°) leading to the collection container that does not fill up in case of rain [53].

6.4 QUANTITY OF MAGGOTS PRODUCED AND FACTORS INFLUENCING THIS PRODUCTION

The quantity of larvae produced varies according to the period of the year, the nature and surface area of the container, the temperature and humidity of the environment, the type of substrate used and the preference of the substrate by the flies [11], [15], [26], [43], [64] (Table 2).

Tableau 2. Substrates productivity in selected West African countries

Production substrates	Countries	Quantities of larvae produced (grams)	References				
Larvae of Musca domestica							
Poultry manure (1 Kg)	Burkina Faso	86,06 à 239	[26]				
Poultry manure (8 Kg)	Burkina Faso	472,3 ± 245,7	[18]				
Small ruminant dung with fresh fish waste (1 Kg)		144.70					
Mixture of corn bran and poultry manure (1 Kg)	Burkina Faso	124.65	[47]				
Mixture of cow dung and poultry manure		73.70					
Corn bran and coagulated blood (1 Kg)		254.3	[45]				
Pig manure and coagulated blood (1 Kg)	Burkina Faso	199.8					
Rumen content with fresh fish waste (1 Kg)		121.5					
Poultry manure alone (1 Kg)		124 à 144	[63]				
Sheep manure and coagulated blood (1 Kg)	Mali						
Poultry manure and coagulated blood (1 Kg)							
Corn bran (1 Kg)	Bénin	55.6	[62]				
Seed cake (1 Kg)	Bellill	44.5	ر٥٤١				
Mixture of soybean bran and corn Hull (1 Kg)		23.83 ± 1.01	[64]				
Mixture of soybean bran and corn bran (1 Kg)	Bénin	23.42 ± 0.65					
Corn Bran (1 Kg)		19.53 ± 0.57					
Larvae o	f Hermetia illucens						
Mixture of soybean bran and corn Hull (1 Kg)		14.45 ± 0.29					
Mixture of soybean bran and corn bran (1 Kg)	Bénin	11.84 ± 0.15	[64]				
Corn Bran (1 Kg)		12.86 ± 0.69					
Poultry manure (0.5 Kg)	Poultry manure (0.5 Kg)						
Fruit waste (0.5 Kg)		30.4 ± 2.1					
Millet porridge (0.5 Kg)	Ch	46.4 ± 3.4	[65]				
Pig manure (0.5 Kg)	Ghana	59.8 ± 4.5					
Pito mash (0.5 Kg)		44.0 ± 4.0					
Roots and tubers (0.5 Kg)		31.9 ± 2.4					

The authors [26] showed that insufficient moisture and excess water can be limiting factors for maggot mass production. Furthermore, increasing the amount of substrate per vessel does not necessarily imply an increase in yield, but that an optimal amount of substrate must be found depending on the dimensions of the opening of the container used [26]. The rainy season is more favourable to increase larval production than the dry and hot season. Therefore, in the dry season, the substrates can be double covered to reduce water loss through evaporation. In the cold season, covering substrates in this way can create an adequate temperature condition for good egg hatching and faster larval development [26] (Photo 3a and b).





Photos 3: a) Black soldier fly larvae; b) Housefly larvae

6.5 METHODS OF DRYING LARVAE

For drying larvae, [47] showed that exposing them to the sun on bags, black plastic or metal trays allows them to be dried in two or three days depending on the quantity of maggots and the solar intensity. In Mali, [63] recommended sun drying in the dry season, but in the rainy season they suggested that the larvae should first be placed in a hot pan for a few minutes to accelerate drying. It has been reported that the larvae can also be roasted over low heat until completely dried (about 45 min) or oven dried [47]. The authors [66] showed that dried maggots can be stored at room temperature for 30 days without deterioration.

7 NUTRITIONAL VALUES OF MAGGOTS

Both *M. domestica* and *H. illucens* larvae can be used as a protein source for fish, poultry or pigs. The use of *H. illucens* larvae in fish and shrimp feed has been extensively tested [67], while this is less the case for *M. domestica* larvae. *Musca domestica* larvae and pupae have a higher crude protein content and lower lipid content than those of *H. illucens* [9]. Another different composition is the abundance of lauric acid in *H. illucens* larvae and it's near absence in *M. domestica* larvae [68]. This difference may be an advantage for the use of *H. illucens* larvae compared to *M. domestica* larvae, as studies have shown that this fatty acid is important for the health of the animals that consume it [69] and is a suitable source of lipid in poultry diets [70], [71]. However, when *H. illucens* larvae are used commercially in feed, a defatting step is usually included to improve their suitability as an ingredient [69]. The digestibility of *H. illucens* pupae is lower than for *M. domestica* pupae or *H. illucens* larvae, when used as feed for broilers, pigs, dogs or cats, probably due to the highly mineralized exoskeleton. Dried *M. domestica* larvae are small and can be added directly to feed, whereas dried *H. illucens* larvae may need to be ground first, which may be a disadvantage in developing countries [49]. In any case, the amino acid profile of these two fly species is similar to that of fishmeal, which is the conventional standard in aquaculture [72].

Maggots can provide between 34% and 60% protein and about 4% to 40% lipids [18], [73]. However, their nutritional profile varies according to the substrates used for their production. **Table 3** shows some values of protein and lipid content in maggots (% of dry matter) according to the substrates used.

Tableau 3. Protein and fat content of maggots according to some production substrates

	Larva of Musca domestica		Larva of Hermetia illucens		
Production substrates	Protein content in %	Fat content in %	Protein content in %	Fat content in %	
	DM	DM	DM	DM	
Poultry manure	49	49 4		35	
Pig manure	58	17	43	33	
Rumen content	49	21	ı	-	
Cow dung	59	17	34-35	21	
Horse manure	-	-	41	13	
Brewery waste	-	-	37-45	27-39	
Fruit and vegetable waste	-	-	38	42	
Municipal solid waste	-	-	36-46	25-39	
Animal manure -		-	42-44	31-35	
Vegetable waste	-	-	40	37	
Sources	[5], [74]		[36], [75], [76], [77]		

Legend: DM = Dry Matter

The chemical composition of some insects has been published by [9] and [78] In general, black soldier fly larvae have high crude protein levels, ranging from 40 to 44% crude protein (% dry matter). Housefly larvae have protein levels ranging from 45 to 55% dry matter. These levels can reach 70% for the silkworm (*Bombyx mori*) (**Table 4**). Their fat content varies between 12 and 25%, and can become very high, up to 40% DM in *Tenebrio molitor* larvae. Nutrient concentrations change dynamically during metamorphosis, as shown by [79] with the example of the black soldier fly.

Tableau 4. Chemical composition of M. domestica and H. illucens larval meals compared to other protein sources [7], [80]

Sources of nutrients	Ashes (% DM)	Crude Fat (% DM)	Crude Protein (% DM)	Total Lysine (% DM)	Total Methionine (% DM)
Musca domestica	10,1 ± 3,3	18,9 ± 5,6	50,4 ± 5,3	3,07	1,11
Hermetia illucens	20,6 ± 6,0	26,0 ± 8,3	42,1 ± 1,0	2,78	0,88
Tenebrio mollitor	3,1 ±0,9	36,1 ± 4,1	52,8 ± 4,2	2,86	0,79
Bombyx mori	5,8 ± 2,4	25,7 ± 9,0	60,7 ± 7,0	4,25	2,12
Soybean meal	7,0	2,2	50,0	3,05	0,67
Fish meal	16,3	10,1	71,8	5,31	1,94

Legends: %DM = percentage of dry matter

8 ZOOTECHNICAL PERFORMANCE OF ANIMALS FED WITH MAGGOTS

The maggots produced represent an alternative source of protein available for animal feed. Several studies have shown their ability to efficiently replace conventional protein sources, especially fishmeal, in poultry feeds without decreasing their performance [4], [5], [7], [14], [49]. In Burkina Faso, studies have shown that the best time of day to supplement with maggots in chickens is around 12: 00. However, in Guinea fowl maggots can be supplemented at any time of the day [5], [7]. In addition, chickens fed with fresh maggots provided higher carcass yields than those fed a maggot-free ration (71.63% versus 68.61%). On the other hand, chicks fed with fresh maggots in intensive rearing had higher weights (788.84 g) than the control (617.91 g) [18]. In Benin, [81] showed that the use of fresh maggots as a feed supplement increases the number of eggs laid by freeranging hens, reduces the laying interval and improves farmers' income. This would allow an optimal use of maggots, which is an alternative to the high cost of conventional protein sources used in poultry farming [81]. Also, [82] reported that the incorporation rate of 11.0% maggot meal results in better egg-laying growth of Barbary ducklings and at the same time reduces their mortality rate to less than 6%. In Ghana, M. domestica larvae are used as animal protein sources for poultry, pigs and fish [14]. In Niger, [83] report that substituting 50% fresh or dried maggots for fishmeal in the diets of growing local chickens had no effect on their body weight, but increased growth rate and feed consumption. It has been shown that dried maggots can replace groundnut meal in chicken diets without affecting their usual performance [84]. Maggots can replace 60% of soybean meal and 33% of fish meal in broiler diets without negatively affecting their zootechnical performance [85]. Current studies have shown that it is possible to replace up to 10% of the soybean in the diet of laying hens with black soldier fly maggots, without affecting the laying performance and physical health of the hens [86]. A recently published report indicates that the inclusion of dried black soldier fly prepupae meal improves egg weight and shell thickness compared to a diet without prepupae meal. However, no difference in production performance was observed [87]. For rainbow trout, rations based on black soldier fly maggots reared in omega-3 enriched substrates give comparable developmental results compared to conventional fishmeal rations [88]. In experiments conducted on broiler quails, Coturnix coturnix japonica, showed no difference between the control feed and two proportions of H. illucens larval meal on productive performance, meat weight and carcass yield [70], [89]. Supplementation with H. illucens larvae (50%) or total replacement of soybean meal in the diet of laying hens had no impact on hen health or performance and little or no effect on the eggs themselves [70], [90]. Furthermore, H. illucens larval meal has successfully replaced other conventional protein sources in the diet of Nile tilapia [91], African catfish [92] and many other fish species. Similarly, the inclusion of H. illucens larval meal in the diet of Oreochromis niloticus did not have negative effects on body weight gain, feed conversion and specific growth rates [10]. The authors [93] also found that the use of H. illucens larvae as a partial or total replacement for fishmeal increased the average daily gain of finishing pigs. Final body weight, fasting weight and carcass weight were significantly higher in the 50% and 100% H. illucens larvae supplemented groups than in the unsupplemented and 25% supplemented groups [93].

9 ECOLOGICAL SIGNIFICANCE OF MAGGOTS AND MAGGOT WASTE

9.1 WASTE TREATMENT

Maggots are used in the processing of animal and plant organic matter, organic household waste and brewery co-products [10], [29], [94]. Compared to other farmed insect species, the ability of maggots to degrade organic waste is recognized as one of the best [88]. Indeed, BLACK SOLDIER FLY maggots are able to reduce the total mass of organic household waste by 65.5 to 78.9% and at the same time produce protein-rich larvae [40]. The volume of organic matter after consumption by black soldier maggots is reduced by between 50 and 80% [48].

9.2 REDUCTION OF PATHOGENS

Maggots transform the nutrient substrate in which they live. They contain high levels of lauric acid, which has an antimicrobial effect on intestinal pathogens [95]. As a result, they are able to reduce the amount of pathogenic bacteria (*Escherichia coli, Salmonella enterica*) present in manures [41], [96].

9.3 PRODUCTION OF ORGANIC FERTILIZERS

Residues from maggot production can be used as a natural organic amendment to fertilize crops [97] A study was conducted in the west of Burkina Faso to assess the effects of poultry litter and maggot production residues on soil chemical fertility and maize yield. The results showed that the organic substrates did not have a significant effect on soil chemical parameters. However, the use of maggot production residues induced an 84% increase in maize yield compared to natural soil fertility [98] showed that maggot production residues could be combined with other organic substrates on farms with the prospect of reducing fertilizer use. Furthermore, [99] showed that composting organic waste using maggots is better than the current conventional method.

9.4 BIOFUEL PRODUCTION

The lipids produced by black soldier fly larvae are good candidates for biofuel and bio-lubricant production [97]. About 43.8 g biodiesel could be produced from 2000 black soldier fly larvae [58]. Indeed, studies by [100] on the fatty acid profile of black soldier fly larvae confirm that the fats produced are suitable for biofuel production.

10 CONCLUSION

Fly maggots can be easily produced on decomposing organic waste and successfully used to partially replace conventional protein sources such as fishmeal, soybean and oilcake in rations of animals fed without affecting their growth. The methods of production and use of these maggots are well documented and available to all. An adoption of the methods of production and use of maggots in animal feed can therefore contribute to reduce the cost of production for agro-pastoralists. This study adds to the literature on maggot production, extraction and drying methods, rearing of adult flies and chemical composition of maggots as well as zootechnical performance of maggot-fed animals. A wide range of substrates and containers are available to producers for better optimization of maggot production.

ACKNOWLEDGMENTS

The study was carried out with the financial support of Project No. 400540_177583 "Insects as Food and Feed in West Africa (IFWA) " which was funded by the Swiss Agency for Development and Cooperation of the Swiss National Science Foundation within the framework of the "Swiss Program for Research on Global Issues for Development (R4D) ". Marc Kenis was partially funded by the CABI Development Fund (contributions from the Australian Centre for International Agricultural Research, the UK's Department for International Development, and others).

CONFLICTS OF INTEREST

The authors declare no conflicts of interest regarding the publication of this paper.

REFERENCES

- [1] FAO, FIDA, OMS, PAM, UNICEF, (2020). L'État de la sécurité alimentaire et de la nutrition dans le monde 2020. Transformer les systèmes alimentaires pour une alimentation saine et abordable. Rome, FAO.
- [2] Van Huis, A., Dicke M. and van Loon J. J. A. (2015). «Insects to feed the world,» *Journal of Insects as Food and Feed*, vol. 1, no. 1, pp. 3–5.
- [3] FAO, (2013). Edible insects: future prospects for food and feed security. Rome, FAO.
- [4] Van Huis, A. (2013). Potential of Insects as Food and Feed in Assuring Food Security. *Annual Review of Entomology.* 58, 563–583.

- [5] Traoré, I., Pousga, S., Sankara, F., Coulibaly, K., Nacoulma J.P., Kenis M., Mensah G.A. et Ouédraogo G.A. (2020). Étude du comportement alimentaire de la pintade locale (*Numida meleagris*, L.) à l'Ouest du Burkina Faso. *Int. J. Biol. Chem. Sci.*, 14 (1): 154-169. DOI: https://dx.doi.org/10.4314/ijbcs.v14i1.13. 2.
- [6] FAO, (2017). FAO advisory note on fall armyworm (FAW) in Africa. Advisory note 5. June 2017. Food and Agriculture Organization of the United Nations, Rome. http://www.fao.org/3/abs914e.pdf
- [7] Traoré, I., Pousga, S., Sankara, F., Zongo, Z.G., Coulibaly, K, Nacoulma, J.P., Kenis M. et Ouédraogo G.A. (2020). Influence des larves séchées de mouches domestiques (*Musca domestica,* L.) sur la prise alimentaire du poulet local (*Gallus domesticus,* L.) au Burkina Faso. *Journal of Animal & Plant Sciences*. ISSN 2071-7024. Vol.45 (2): 7884-7899 DOI: https://doi.org/10.35759/JAnmPlSci.v45-2.2.
- [8] Chia, S.Y., Tanga, C.M., Khamis, F.M., Mohamed, S. A., Salifu, D., Sevgan, S., Fiaboe, K.K.M., Niassy, S., van Loon, J.J.A., Dicke, M. and Ekesi, S. (2018) Threshold temperatures and thermal requirements of black soldier fly *Hermetia illucens*: Implications for mass production. *PLoS ONE* 13 (11): e0206097. https://doi.org/10.1371/journal.pone.0206097.
- [9] Makkar, H. P., Tran, G., Heuzé, V. and Ankers, P. (2014). State-of-the-art on use of insects as animal feed. *Animal Feed Science and Technology*. 197, 1-33.
- [10] Devic, E., Leschen, W., Murray, F. and Little, D.C. (2018). Growth performance, feed utilization and body composition of advanced nursing Nile tilapia (*Oreochromis niloticus*) fed diets containing Black Soldier Fly (*Hermetia illucens*) larvae meal. *Aquac. Nutr.*, 24: 416–423. DOI: 10.1111/anu.1257.
- [11] Pomalégni, S.C.B., Gbemavo, D.S.J.C., Kpade, C.P., Babatounde, S, Chrysostome, C.A.A.M., Koudande, O.D., Kenis, M., Glele Kakaï, R.L. and Mensah, G.A. (2016). Perceptions et facteurs déterminant l'utilisation des asticots dans l'alimentation des poulets locaux (*Gallus gallus*) au Bénin. *Journal of Applied Bioscience* 98: 9330 9343.
- [12] Ouédraogo, Z.I., Kiendrebeogo, T., Millogo, D.X., Sawadogo, D.P., Koara, H. et Bougouma-Yameogo V.M.C. (2022). Influence de rations incorporant des provendes de mangues et un concentré d'asticots en remplacement au maïs et à la farine de poisson sur les performances de croissance et la qualité des carcasses de poulets de chair «poulet de faso». Revue Ivoirienne des Sciences et Technologies, 39, 147 166.
- [13] Henry, M.A., Gasco, L., Chatzifotis, S. & Piccolo, G. (2018). Does dietary insect meal affect the fish immune system? The case of mealworm, *Tenebrio molitor* on European sea bass, *Dicentrarchus labrax*. *Dev. Comp. Immunol*. 81, 204–209.
- [14] Kenis, M., Koné, N., Chrysostome, C.A.A.M., Devic, E., Koko, G.K.D., Clottey, V.A., Nacambo, S. and Mensah, G.A. (2014). *Insects used for animal feed in West Africa. Entomologia* 2: 107–114. DOI: 10.4081/entomologia.2014.218
- [15] Goubalan, B.A.Y., Saïdou, A., Clottey, V., Chrysostome, C.A.A.M., Kenis, M. and Mensah, G.A. (2017). Typology of organic residues attracting flies and their utilization in the agricultural sector in southern Benin. *Inernational Journal of Biologie and Chemical Science*, 11 (6): 2560-2572. DOI: https://dx.doi.org/10.4314/ijbcs.v11i6.1.
- [16] Pousga, S., Sankara, F., Coulibaly. K., Nacoulma, J.P., Ouédraogo, S., Kenis, M., Chrysostome, C. et Ouédraogo, G.A. (2019). Effets du remplacement de la farine de poisson par les termites (Macrotermes sp.) sur l'évolution pondérale et les caractéristiques de carcasse de la volaille locale au Burkina Faso. *Afr. J. Food Agric. Nutr. Dev.*, 19 (2): 14354-14371. DOI: http://dx.doi.org/10.18697/ajfand.85.174.30.
- [17] Sanou, A.G. (2019). Étude de facteurs de développement de *Musca domestica* L. (diptera: muscidae) et mise au point de systèmes de production de masse de l'insecte pour l'alimentation de la volaille. Thèse de Doctorat, Université Nazi BONI, Bobo-Dioulasso, Burkina Faso, p. 214.
- [18] Traoré, I. (2022). Qualité nutritionnelle des asticots et des termites dans l'alimentation des poulets (*Gallus domesticus*, L.) et des pintades (*Numida meleagris*, L.) locaux au Burkina Faso. Thèse de Doctorat, Université Nazi BONI, Bobo-Dioulasso, Burkina Faso, p. 164.
- [19] Sarwar, M. (2020). Typical flies: Natural history, lifestyle and diversity of Diptera. In Life Cycle and Development of Diptera. IntechOpen. doi: 10.5772/intechopen.91391.
- [20] Sankara, F., Pousga, S., Dao, N.C.A., Gbemavo, D.S.J.C., Clottey, V.A., Coulibaly, K., Nacoulma, J.P., Ouédraogo, S. and Kenis, M. (2018). Indigenous knowledge and potential of termites as poultry feed in Burkina Faso. *J. Insects Food and Feed* 4: 211-218. DOI: 10.3920/JIFF2017.0070.
- [21] Dao, A.N.C., Sankara, F., Pousga, S., Coulibaly, K., Nacoulma, J.P., Ouédraogo, S., Kenis, M. and Somda, I. (2020). Traditional methods of harvesting termites used as poultry feed in Burkina Faso. *Int. J. Trop. Insect Sci.* Available online. DOI: https://doi.org/10.1007/s42690-01900059-w.
- [22] Sánchez-Muros, M.J., Barroso, F.G., and Manzano-Agugliaro, F. (2014). Insect meal as renewable source of food for animal feeding: a review. *J. Cleaner Prod.* 65, 16–27.
- [23] Ijaiya, A.T., Eko, E.O. (2009). Effect of replacing dietary fish meal with silkworm (*Anaphe infracta*) caterpillar meal on performance, carcass characteristics and haematological parameters of finishing broiler chicken. *Pakistan Journal of Nutrition*, 8 (6): 850–855.
- [24] Duvallet, G. (2017). Chapitre 9:.Généralités sur les diptères (Diptera). Extrait du livre « Entomologie médicales et vétérinaires ». p. 165-179. 10.4000/books.irdeditions.22028.

- [25] Badii, B.K. (2020). Phylogeny and Functional Morphology of Diptera (Flies). In: Sarwar M, editor. Handbook of Life Cycle and Development of Diptera. Open access peer-reviewed chapter; DOI: 10.5772/intechopen.90421.
- [26] Sanou, A.G., Sankara, F., Pousga, S., Coulibaly, K., Nacoulma, J.P., Kenis, M., Clottey, V.A., Nacro, S. and Somda, I. (2019a). Farmers' perception of the use of fly larvae in poultry feed in Burkina Faso. *African Entomology* 27: 373 –385. DOI: https://doi.org/10.4001/003.027.0373.
- [27] Sanou, A.G., Sankara, F., Pousga, S., Coulibaly, K., Nacoulma, J.P., Ouédraogo, I., Nacro, S., Kenis, M., Sanon, A. et Somda, I. (2019b). Production de masse de larves de *Musca domestica* L. (Diptera: Muscidae) pour l'aviculture au Burkina Faso: Analyse des facteurs déterminants en oviposition naturelle. *Journal of Applied Bioscience* 134: 13689 13701. DOI: https://dx.doi.org/10.4314/jab.v134i1.6.
- [28] Dortmans, B., Diener, S., Verstappen, B., and Zurbrügg, C. (2017). Black Soldier Fly Biowaste Processing. https://doi.org/10.1117/12.464354.
- [29] Nakamura, S., Ichiki, R.T., Shimoda, M. and Morioka, S. (2016). Small-scale rearing of the black soldier fly, *Hermetia illucens* (Diptera: Stratiomyidae), in the laboratory: lowcost and year-round rearing. *Appl. Entomol. Zool.*, 51: 161–166. DOI 10.1007/s13335-015-0376-1.
- [30] Robertson, A., Ward, D. et Lachance S. (2015). Lutte contre la mouche domestique dans l'élevage des volailles. Ministère de l'Agriculture, de l'Alimentation et des Affaires rurales. Toronto, Canada. 44 P.
- [31] Lubac, S. (2006). La mouche domestique en élevage de volailles. Institut Technique de l'Aviculture, Lyon, France. 6 P.
- [32] Diclaro, J.W. and Kaufman, P.E. (2009). Black soldier fly *Hermetia illucens* Linnaeus (Insecta: Diptera: Stratiomyidae). University of Florida IFAS Extension, 461: 1-4.
- [33] Tomberlin, J.K., Adler P.H. and Myers, H.M. (2009). Development of the black soldier fly (Diptera: Stratiomyidae) in relation to temperature. *Environ. Entomol.* 38: 930–934.
- [34] Kim, J.G., Choi, Y.C., Choi, J.Y., Kim, W.T., Jeong, G.S., Park, K.H. and Hwang S.J. (2008). Ecology of the black soldier fly, *Hermetia illucens* (Diptera; Stratiomyidae) in Korea. *Korean Journal of Applied Entomology* 47, 337–343.
- [35] Tomberlin, J.K., and Sheppard, D.C. (2002). Factors influencing mating and oviposition of black soldier flies (Diptera: Stratiomyidae) in a colony. *J. Entomol. Sci.* 37: 345–352.
- [36] Newton, G.L., Sheppard, D.C., Watson, D.W., Burtle, G.J., Dove, C.R., Tomberlin, J.K. and Thelen, E.E. (2005). The black soldier fly, *Hermetia illucens*, as a manure management/resource recovery tool. *Symposium on the state of the science of Animal Manure and Waste Management*, 5–7. San Antonio, January 2015.
- [37] Da Silva, G.D.P., and Hesselberg, T. (2019). A Review of the Use of Black Soldier Fly Larvae, *Hermetia illucens* (Diptera: Stratiomyidae), to Compost Organic Waste in Tropical Regions. *Neotropical Entomology,* 49 (2): 151-162. doi: 10.1007/s13744-019-00719-z.
- [38] Tomberlin, J.K., Sheppard, D.C. and Joyce, J.A. (2002). Selected life-history traits of black soldier flies (Diptera: Stratiomyidae) reared on three artificial diets. *Annal. Entomol. Soc. Am.*, 95 (3): 379–386. DOI: 10.1603/00138746 (2002) 095 [0379: SLHTOB] 2.0.CO; 2.
- [39] De Smet, J., Wynants, E., Cos, P. and Van Campenhout, L. (2018). Microbial community dynamics during rearing of black soldier fly larvae (*Hermetia illucens*) and impact on exploitation potential. *Applied and Environmental Microbiology* 84: 1-17. https://doi. org/10.1128/AEM.02722-17.
- [40] Diener, S., Solano, N.M.S., Gutiérrez, F.R., Zurbrügg, C. and Tockner, K. (2011). Biological treatment of municipal organic waste using black soldier fly larvae. *Waste Biomass Valorization* 2, 357–363.
- [41] Lalander, C., Diener, S., Magri, M.E., Zurbrügg, C., Lindström, A. and Vinnerås, B. (2013). Faecal sludge management with the larvae of the black soldier fly (*Hermetia illucens*) From a hygiene aspect. Sci Total Environ [Internet]. 2013; 458–460 (May): 312–8. Available from.
- [42] Nguyen, T.T.X., Tomberlin, J.K. and Vanlaerhoven, S. (2015). Abilityofblack soldier fly (Diptera: Stratiomyidae) larvae to recycle food waste. *Environmental Entomology* 44: 406–410.
- [43] Sanou, A.G., Sankara, F., Pousga, S., Coulibaly, K., Nacoulma, J.P., Kenis, M., Clottey, V.A., Nacro, S. and Somda I. (2018). Indigenous practices in poultry farming using maggots in Western Burkina Faso. *Journal of Insects as Food and Feed* 4: 219-228. DOI: https://doi.org/10.3920/JIFF2018.0004.
- [44] Sankara, F. (2017). Co-construction de techniques de production, d'extraction et de séchage de larves de mouche domestique à l'Ouest du Burkina Faso. Mémoire d'Ingénieur du développement rural, option: Vulgarisation Agricole, Institut du Développement Rural, Université Nazi BONI, Bobo-Dioulasso, Burkina Faso.69P
- [45] Sankara, F., Sankara, F., Pousga, S., Bamogo, W.J.M., Coulibaly, K., Nacoulma, J.P., Somda, I and Kenis, M. (2022). Influence des attractifs sur la production des larves de la mouche domestique (*Musca domestica* L. (1758)) pour l'alimentation avicole dans la zone ouest du Burkina Faso. *Int. J. Biol. Chem. Sci.* 16 (3): 1217-1231. DOI: https://dx.doi.org/10.4314/ijbcs.v16i3.25.

- [46] Caruso D., Devic E., Subamia I.W., Talamond P. and Baras E. (2014). Technical handbook of domestication and production of Diptera Black Soldier Fly (BLACK SOLDIER FLY) *Hermetia illucens,* Stratiomyidae. PT Penerbit IPB Press, Kampus IPB Taman Kencana, Bogor, 141 pp.
- [47] Sankara, F., Sankara, F., Pousga, S., Coulibaly, K., Nacoulma J.P., Somda, I. et Kenis, M. (2021). Amélioration de techniques de production, d'extraction et de séchage des asticots domestiques (*Musca domestica* Linnaeus, 1758) utilisées dans l'alimentation des volailles au Burkina Faso. *Journal of Animal fd& Plant Sciences*. ISSN 2071-7024; Vol.50 (1): 8998-9013. DOI: https://doi.org/10.35759/JAnmPISci.v50-1.4.
- [48] Conrad, G. et Conyard, V. (2019). Elevage de mouches soldats noires.
- https://wiki.lowtechlab.org/wiki/Elevage_de_Mouches_Soldats_Noires. Consulté le 19 décembre 2019 à 15h 42 mn.
- [49] Kenis, M., Bouwassi, B., Boafo, H., Devic, E., Han, R., Koko, G., Koné, N'G., Maciel-Vergara, G., Nacambo, S., Pomalégni, S.C.B., Roffeis, M., Wakefield, M., Zhu, F. and Fitches, E. (2018). Small-scale fly larvae production for animal feed. In: Halloran A, Flore R, Vantomme P. and Roos N (Eds.) *Edible insects in Sustainable Food Systems*. Springer 239-261. DOI: https://doi.org/10.1007/978-3-31974011-9 15.
- [50] Čičková, H., Pastor, B., Kozánek, M., Martínez-Sánchez, A., Rojo, S., and Takáč, P. (2012). Biodegradation of Pig Manure by the Housefly, *Musca domestica*: A Viable Ecological Strategy for Pig Manure Management. *PLoS ONE* 7 (3), 32798.
- [51] Wang, H., Zhang, Z., Czapar, G.F., Winkler, M.K. and Zheng, J. (2013). A full-scale house fly (Diptera: Muscidae) larvae bioconversion system for value-added swine manure reduction. Waste Manag. Res. 31 (2), 223e231. https://doi.org/10.1177/0734242X12469431.
- [52] Cortes Ortiz J.A., Ruiz A.T., Morales-Ramos J.A., Thomas M., Rojas M.G., Tomberlin J.K., Yi L., Han R., Giroud, L. and Jullien, R.L. (2016). Insect Mass Production Technologies. Insects as Sustainable Food Ingredients: Production, Processing and Food Applications. Chapitre 6, 153-201. http://dx.doi.org/10.1016/B978-0-12-802856-8.00006-5.
- [53] Malivel, A. (2014). *Le mini-élevage des asticots ou la « larviculture »*. Rédigé pour les élèves et les responsables du centre Songhaï de Porto-Novo. Bénin. 39 P.
- [54] Schneider, J.C. (2019). Effects of light intensity on mating of the black soldier fly (*Hermetia illucens*, Diptera: Stratiomyidae). *Journal of Insects as Food and Feed*: 6 (2) Pages: 111 119. DOI: https://doi.org/10.3920/JIFF2019.0003.
- [55] Heussler, C.D., Walter, A., Oberkofler, H., Insam, H., Arthofer, W., Schlick-steiner, B.C., and Steiner, F.M. (2018). Influence of three artificial light sources on oviposition and half-life of the black soldier fly, *Hermetia illucens* (Diptera: Stratiomyidae): Improving small-scale indoor rearing. *PLoS One*. 40–5.
- [56] Hoc, B., Noël, G., Carpentier, J., Francis, F. and Caparros Megido, R. (2019). Optimization of black soldier fly (*Hermetia illucens*) artificial reproduction. *PLoS ONE* 14 (4): e0216160.https://doi.org/10.1371/journal.pone.0216160.
- [57] Park, K., Kim, W., Kim, E., Choi, J., Kim, S. ' (2016). Effect of adult population density on egg production in the black soldier fly, *Hermetia illucens* (Diptera: Stratiomyidae). *International Journal of Industrial Entomology* 33 (2), 92-95. https://doi.org/10.7852/ijie.2016.33.2.92.
- [58] Zheng, L., Crippen, T.L., Holmes, L., Singh, B., Pimsler, M.L., Benbow, M.E., Tarone, A.M., Dowd, S., Yu, Z., VanLaerhoven, S.L., Wood, T.K. and Tomberlin, J.K. (2013). Bacteria mediate oviposition by the black soldier fly, *Hermetia illucens* (L.), (Diptera: Stratiomyidae). *Nature Scientific Report*. 3, 2563.
- [59] Zhang, J., L. Huang, J. He, J. K. Tomberlin, J. Li, C. Lei, M. Sun, Z. Liu, and Z. Yu. (2010). An artificial light source influences mating and oviposition of black soldier flies, *Hermetia illucens*. *J. Insect Sci*. 10: 202.
- [60] Oonincx, D. G., Volk, N., Diehl, J. J., van Loon, J. J. and Belušič, G. (2016). Photoreceptor spectral sensitivity of the compound eyes of black soldier fly (*Hermetia illucens*) informing the design of LED-based illumination to enhance indoor reproduction. *J. Insect Physiol.* 95: 133–139.
- [61] Sogbesan, A. O., Ajuonu, N., Mussa, B. O., and Adewole, A. (2006). Harvesting technique and evaluation maggot meals as animal dietary protein source for Heteoclarias in outdoor concrete tanks. *World Journal Agricultural Science* 2 (4), 394-402.
- [62] Pomalégni, S.C.B., Vignonzan, C.M., Tankpinou, M.K., Dassou, B.B.D., Gbemavo, D.S.J.C., Kpade, C.P. and Mensah, G.A. (2017). Technique de récolte des larves de mouche par un extracteur pour l'alimentation animale, fiche technique. Dépôt légal N°9549 du 04/08/2017, Bibliothèque Nationale du Bénin 3ème trimestre. ISBN 978-99919-801-8-8.
- [63] Koné, N'g., Sylla, M., Nacambo, S. and Kenis, M. (2017). Production of house fly larvae for animal feed through natural oviposition. *Journal of Insects as Food and Feed* 3 (3): 177-186. DOI: https://doi.org/10.3920/JIFF2016.0044.
- [64] Goubalan, A.Y.B., Saïdou, A., Chrysostome, C.A.A.M., Kenis, M., Amadji, G.L., Igué, A.M. and Mensah G.A., (2019). Physical and Chemical Properties of the Agroprocessing By-products Decomposed by Larvae of *Musca domestica* and *Hermetia illucens*. *Waste and Biomass Valorization*, 11 (2): 9p.
- [65] Boafo, H.A., Gbemavo, D.S.J.C., Timpong-Jones, E.C., Eziah, V., Billah, M., Chia, S.Y., Aidoo, O.F., Clottey, V.A. and Kenis, M. (2022). Substrates most preferred for black soldier fly *Hermetia illucens* (L.) oviposition are not the most suitable for their larval development. *Journal of Insects as Food and Feed.* 5, 16-27.

- [66] Vignonzan, M.K.M., Pomalegni, S.C.B., Dakpogan, H. and Accrombessi, D.F. (2021). Influence des méthodes de suppression de vie, du mode de séchage et de la durée de stockage sur la composition chimique des asticots domestique (*Musca domestica*). CAHIERS DU CBRSI, Agriculture environnement et sciences de l'ingénieur, 19: 127-139, ISSN: 1840-703X, Cotonou (Bénin). Dépôt légal n° 13378 du 07/10/2021. Bibliothèque Nationale du Bénin.
- [67] Van Huis, A. and Tomberlin J. (2017). Insects as food and feed: from production to consumption. *Wageningen Academic Publishers*, Wageningen, the Netherlands, 414 pp.
- [68] Finke, M.D. and Oonincx, D.G.A.B. (2017). Nutrient content of insects. In: Van Huis, A. and Tomberlin, J.K. (eds) Insects as food and feed: from production to consumption. *Wageningen Academic Publishers*, Wageningen, the Netherlands, pp. 290-317.
- [69] Gasco, L., Gai, F., Maricchiolo, G., Genovese, L., Ragonese, S., Bottari T. and Caruso, G. (2018). Feeds for the aquaculture sector (Current situation and alternative sources). Springer briefs in molecular science. *Chem. Foods.* 1-111.
- [70] Schiavone, A., De Marco, M., Martínez, S., Dabbou, S., Renna, M., Madrid, J. Hernandez, F., Rotolo, L., Costa P. and Gai F., (2017). Nutritional value of a partially defatted and a highly defatted black soldier fly larvae (*Hermetia illucens* L.) meal for broiler chickens: Apparent nutrient digestibility, apparent metabolizable energy and apparent ileal amino acid digestibility. *Journal of Animal Science and Biotechnology*. 8, 51.
- [71] Kierończyk, B., Sypniewski J., Rawski M., Czekała W., Świątkiewicz S. and Józefiak, D. (2020). From waste to sustainable feed material: the effect of Hermetia illucens oil on the growth performance, nutrient digestibility, and gastrointestinal tract morphometry of broiler chickens. *Ann. Anim. Sci.*, 20: 157–177.
- [72] Barroso, F.G., de Haro, C., Sanchez-Muros, M.J., Venegas, E., Martínez-Sánchez, A., Pérez-Bañón, C. (2014). The potential of various insect species for use as food for fish. *Aquaculture* 422–423: 193–201. https://doi.org/10.1016/j. aquaculture.2013.12.024
- [73] Spranghers, T., Ottoboni, M., Klootwijk, C., Ovyn, A., Deboosere, S., De Meulenaer, B., Michiels, J., Eeckhout, M., De Clercq, P. and De Smet, S. (2017). Nutritional composition of black soldier fly (*Hermetia illucens*) prepupae reared on different organic waste substrates. *J. Sci. Food Agr.*, 97: 2594–2600.
- [74] Akilimali, J.I., Shukuru, D.W., Muzee, L.K., Ntagereka, B.P. et Baluku, J.P.B. (2019). Essaie de production et composition chimique des asticots élevés sur des substrats locaux au Sud-Kivu (RDC). *Journal of Applied Biosciences* 142: 14529 14539. 11p. DOI: https://dx.doi.org/10.4314/jab.v142i1.7.
- [75] Mutafela, R.N. (2015). High value organic waste treatment via black soldier fly Bioconversion: Onsite Pilot Study. Master's thesis, Royal Institute of Technology.
- [76] Tschirner, M. and Simon, A., (2015). Influence of Different Growing Substrates and Processing on the Nutrient Composition of Black Soldier Fly Larvae Destined for Animal Feed. *Journal of Insects as Food and Feed,* 1, 249-259. https://doi.org/10.3920/JIFF2014.0008.
- [77] St-Hilaire, S., Cranfill, K., McGuire, M.A., Mosley, E.E., Tomberlin, J.K., Newton, L., Sealey, W., Sheppard, C. and Irving, S. (2007). Fish offal recycling by the black soldier fly produces a foodstuff high in omega-3 fatty acids. *J. World Aquac*. Soc. 38, 309–313.
- [78] Rumpold, B.A. And Schlu.
- [79] Liu, X., Chen, X., Wang, H., Yang, Q., Rehman, K., Li, W. and Zheng, L. (2017). Dynamic changes of nutrient composition throughout the entire life cycle of black soldier fly. 1–21.
- [80] Cissé, M. (2019). Comparaison de différentes techniques de prétraitement et de séchage sur la charge microbienne, les caractéristiques physicochimiques et nutritionnelles des larves de mouches soldats noires (Hermetia illucens) comme aliment alternatif pour l'alimentation animale. Maîtrise en sciences animales, Université de Laval. Québec, Canada. 106 p.
- [81] Edénakpo, K.A., Ahoyo Adjovi, N.R., Pomalégni, S.C.B., Anato, C.H., Amagnide, A., Aboh, A.B., Chrysostome, C.A.A.M. et Mensah G.A. (2020). Influence des rations alimentaires à base d'asticots sur la reproduction des poulets locaux au Bénin. *Agronomie Africaine*. 32 (1): 15–24.
- [82] Mensah, G.A., Pomalégni, S.C.B., Koudjou, A.L., Cakpovi, J.C.G., Adjahoutonon, K.Y.K.B. et Agoundo, A. (2007): Farine d'asticots de mouche, une source de protéines bien valorisée dans l'alimentation des canards de barbarie. Acte du 1er Colloque de l'UAC des Sciences et Cultures. *Sciences Naturelles et Agronomiques*. Abomey-Calavi (Bénin). In
- [83] Hamani, B., Moula, N., Taffa, A.G., Leyo, I.H., Mahamadou, C., Detilleux, J. and Van Q.C.D. (2022). Effect of housefly (*Musca domestica*) larvae on the growth performance and carcass characteristics of local chickens in Niger, *Veterinary World*, 15 (7): 1738-1748.
- [84] Adeniji, A.A. (2007). Effect of replacing groundnut cake with maggot meal in the diet of broilers. *International Journal of Poultry Science*, 6 (11): 822–825.
- [85] Khan, M., Chand, N., Khan, S., Khan, R. and Sultan, A. (2018). Utilizing the house fly (*Musca domestica*) larva as an alternative to soybean meal in broiler ration during the starter phase. *Rev. Bras. Ciênc. Avícola.*, 20 (1): 9–14.

- [86] Star, L., Arsiwalla, T., Molist, F., Leushuis, R., Dalim, M. and Paul, A. (2020). Gradual provision of live black soldier fly (*Hermetia illucens*) larvae to older laying hens: Effect on production performance, egg quality, feather condition and behavior. *Animals;* 10 (2).
- [87] Kawasaki, K., Hashimoto, Y., Hori, A., Kawasaki, T., Hirayasu, H., Iwase, S., Hashizume, A., Ido, A., Miura, C. and Miura, T. (2019). Evaluation of Black Soldier Fly (*Hermetia illucens*) Larvae and Pre-Pupae Raised on Household Organic Waste, as Potential Ingredients for Poultry Feed. *Animals*, 9, 98.
- [88] Wang, Y.S. and Shelomi, M. (2017). Review of Black Soldier Fly (*Hermetia illucens*) as *Animal Feed and Human Food. Foods*, 6 (10), 91. https://doi.org/10.3390/foods6100091.
- [89] Cullere, M., Tasoniero, G., Giaccone, V., Miotti-Scapin, R., Claeys, E., De Smet, S. and Dalle Zotte A. (2016). Black soldier fly as dietary protein source for broiler quails: Apparent digestibility, excreta microbial load, feed choice, performance, carcass and meat traits. *Animals*. 10, 1923–1930.
- [90] Maurer, V., Holinger, M., Amsler, Z., Früh, B., Wohlfahrt, J., Stamer, A. and Leiber, F. (2016). Replacement of soybean cake by *Hermetia illucens* meal in diets for layers. *Journal of Insects as Food and Feed, 2,* 83–90.
- [91] Muin, H., Taufek, N.M., Kamarudin, M.S. and Razak S.A., 2017. Growth performance, feed utilization and body composition of Nile tilapia, *Oreochromis niloticus* (Linnaeus, 1758) fed with different levels of black soldier fly, *Hermetia illucens* (Linnaeus, 1758) maggot meal diet. *Iranian Journal of Fisheries Sciences*. 16 (2): 567 577.
- [92] Adewolu, M.A., Ikenweiwe, N.B. and Mulero, S.M. (2010). Evaluation of an animal protein mixture as a replacement for fish meal in practical diets for fingerlings of Clarias gariepinus (Burchell, 1822). *Israel Journal of Aquaculture-Bamidgeh*. 62 (4): 237-244.
- [93] Chia, S.Y., Tanga, C.M., Osuga, I., Alaru, A., Mwangi, D., Githinji, M., Dubois, T., Ekesi, S., van Loon J.J.A. and Dicke M. (2021). Black soldier fly larval meal in feed enhances growth performance, carcass yield and meat quality of finishing pigs. *Journal of Insects as Food and Feed*, 2021, 7, 433–447.
- [94] Gold, M., Tomberlin, J.K., Diener, S., Zurbrügg, C., and Mathys, A. (2018). Decomposition of biowaste macronutrients, microbes, and chemicals in black soldier fly larval treatment: A review. *Waste Management*, 82, 302–318. https://doi.org/10.1016/j.wasman.2018.10.022
- [95] Kim, B., Bang, H.T., Kim, K.H., Kim, M.J., Jeong, J.Y., Chun, J.L., and Ji, S.Y. (2020). Evaluation of black soldier fly larvae oil as a dietary fat source in broiler chicken diets. *Journal of Animal and Sciences Technologies*. 62 (2): 187–97.
- [96] Erickson, M.C., Islam, M., Sheppard C., Liao J. and Doyle M. P. (2004). Reduction of Escherichia coli 0157: H7 and Salmonella enterica serovar Enteritidis in chicken manure by larvae of the black soldier fly. *Journal of Food Protection* 67: 685-690.
- [97] Van Huis, A. (2019). Welfare of farmed insects. Journal of Insects as Food and Feed 5: 159-162.
- [98] Coulibaly, K., Sankara, F., Pousga, S., Philippe, J.N., Marc B.S. and Hassan B. (2020). Effects of poultry litter and the residues of maggot's production on chemical fertility of a lixisol and maize (*Zea mays* L.) yield in western of Burkina Faso. *Nigerian Journal of Soil*.
- [99] Salam, M., Shahzadi, A., Zheng, H., Alam, F, Nabi, G., Dezhi, S., Ullah, W., Ammara, S., Ali, N. and Bilal, M. (2022). Effect of different environmental conditions on the growth and development of black soldier fly larvae and its utilization in solid waste management and pollution mitigation. *Environnemental Technology and Innovation*. 102649.
- [100] Wang, W., Zhang, W., Wang, X., Lei, C., Tang, R., Zhang, F., Yang, Q., Zhu, F., (2017). Tracing heavy metals in 'swine manure-maggot-chicken' production chain. *Scientific Report*. 7 (1), 8417. https://doi.org/10.1038/s41598-017-07317-2.